#### **PAPER • OPEN ACCESS**

# A Study on consumer behavior at corporate retail stores in Vijayawada city

To cite this article: D Satish Kumar et al 2018 J. Phys.: Conf. Ser. 1139 012039

View the <u>article online</u> for updates and enhancements.



## IOP ebooks™

Bringing you innovative digital publishing with leading voices to create your essential collection of books in STEM research.

Start exploring the collection - download the first chapter of every title for free.

doi:10.1088/1742-6596/1139/1/012039

# A Study on consumer behavior at corporate retail stores in Vijayawada city

#### D Satish Kumar<sup>1</sup>, S Anusha<sup>2</sup>, D SRao<sup>3</sup> and H Niranjan<sup>4</sup>

<sup>1,2</sup> Department of Mathematics, Konner Lakshmana Education Foundation, Vaddeswaram, Guntur, 522502, A.P, India. Tel.: +91 9441321888.

Vaddeswaram, A.P, India. 522502

E-mail: <sup>1</sup>satish9441321888@gmail.com

**Abstract.** Today the corporate retail stores are the focal points for purchasing decisions of middle and high-income groups in urban India. However, each corporate retail store has its own method of retailing. Storing the products differently at same locality, location advantage, self-servicing outlets, windows hopping, large scale discount, specialty stores are some of the models retailing stores have adopted. But only some of the models are only popular among the consumers. Consumer's preferences and choices are varying across different retail models. In this context the present study wants to explore significant difference among corporate retail stores in Vijayawada in consumer preference and choices **Keywords**: Corporate Retail Stores, Retail Shopping, Shopping Behavior, income of the consumer, Specialty Store.

#### 1. Introduction

Consumer decision making has long been a major concern of researchers. Companies in retail industry are interested in the study of consumer behavior as it makes them familiar with the emerging needs and preferences of their existing and prospective buyers. To find out what comprises customer-satisfaction, marketers must study the main influences on what, where, when and how customers buy goods or obtain services [1]-[3]. By understanding these factors marketers are better-equipped to predict how consumers will respond to marketing strategies. Finally, this information empowers modern retail malls as well as conventional retail stores to compete more efficaciously in the marketplace leading to greater customer-satisfaction [4]-[6].

The present study aims at analyzing the differences in shopping behaviors of customers in two leading corporate retail stores in Vijayawada city —D-Mart and Metro, Andhra Pradesh, India. Of late customers are focusing mainly on quality, quantity, and price of the products. In this context consumer shopping behavior in respect of retail shopping was analyzed to identify the various factors influencing it. The results of the study reveal that except for average monthly purchasing expenditure, there is no significant differences between Metro and D-Mart in respect of factors that influence purchasing decision.

#### 2. Objectives of the Study

The major objectives of the present study are

- (i) To study the differences in
- (ii) To study the significant difference between D-Mart and Metro in purpose of visiting the store.
- (iii) To understand the association between income level of the customer and the purpose for which he visits the retail stores.

<sup>&</sup>lt;sup>3</sup> Business School, Konner Lakshmana Education Foundation,

<sup>&</sup>lt;sup>4</sup>Department of Mathematics, VIT, Vellore, Tamil Nadu 632014

Content from this work may be used under the terms of the Creative Commons Attribution 3.0 licence. Any further distribution of this work must maintain attribution to the author(s) and the title of the work, journal citation and DOI.

doi:10.1088/1742-6596/1139/1/012039

- (iv) To analyzing the average expenditure of customer in retail store
- (v) To study the significant difference in average expenditure of the customer between D-Mart and Metro

#### 3. Hypothesis for study

- (i) H<sub>10</sub>: There is no significant difference between D-Mart and Metro in features that influence purchasing decision.
- (ii) H2<sub>0</sub>: There is no significant difference between D-Mart and Metro in purpose of visiting the store.
- (iii) H<sub>30</sub>: There is no association between income level of the customer and the purpose for which he visits the retail stores.
- (iv) H<sub>40</sub>: The average expenditure of customer in retail store is not in the range of Rs: 10,000-15000.
- (v) H5<sub>0</sub>: There is no significant difference in average expenditure of the customer between D-Mart and Metro

#### 4. Research Methodology

To analyzing the consumer behavior in the selected corporate retail stores Metro and D-Mart in Vijayawada. We gathered random sample of 79 respondents from D-Mart and 70 respondents from Metro, were taken, and a structured questionnaire was designed to gather information on four important variables related to consumer behavior from the respondents. The questionnaire was tested for reliability and validity through a pilot study. Information was gathered personally from the consumers when they are making purchases. The data gathered was processed and analyzed with descriptive statistics like tables, percentages and bar charts. To study the differences in There is no significant difference between D-Mart and Metro in features that influence purchasing decision, To study the significant difference between D-Mart and Metro in purpose of visiting the store, To understand the association between income level of the customer and the purpose for which he visits the retail stores at Independent Samples Chi-square test was used as the samples were not normally distributed. To analyzing the average expenditure of customer in retail store and to study the significant difference in average expenditure of the customer between D-Mart and Metro. We use two sample t-Test and non-parametric we use Mann-Whitney U.

#### 5. Testing of Hypothesis

Hypothesis -I

(i) H<sub>10</sub>: There is no significant difference between D-Mart and Metro in features that influence purchasing decision. To Test the above Hypothesis Chi-Square test of association is used the results of which are displayed below

**Table 1:** Features that influence purchasing decision.

COMPANY	Economy	Family/ Friends	Life Style	Location	Status Related Satisfaction	Total
D-MART	24	8	14	17	16	79
METRO	22	10	9	10	19	70
TOTAL	46	18	23	27	35	149

N

doi:10.1088/1742-6596/1139/1/012039

Table 2: $\chi^2$ - To	able 2: χ²- Tests				
	Value	df	p		
$\gamma^2$	2.94	4	0.569		

149



Figure 1: Features that influence purchasing decision.

A chi square test was conducted to test the null hypothesis at there is no significance between D-Mart and Metro in features that influence purchasing decision and it was found that  $\chi^2$  (4,149)=2.94 with P value 0.569 this Means we may accept the null hypothesis with 56% confidence and we may conclude that there is no significant difference between D-Mart and Metro in features that influence purchasing decision and that was shown in figure 1.

### (ii). $H2_0$ : There is no significant difference between D-Mart and Metro in purpose of visiting the store.

To test the above hypothesis, we shall use Chi-square test of Association. Results of the test are as below contingency tables

**Table 3:** Visiting the retail stores with respect to significance

COMPANY	Enjoying Food Courts	Entertainment Only	Shopping and Entertainment	Shopping Only	Window- shopping	Total
D-MART	10	12	16	26	15	79
METRO	7	6	17	23	17	70
TOTAL	17	18	33	49	32	149

doi:10.1088/1742-6596/1139/1/012039

**Table 4**:  $\chi^2$ - Tests

	Value	df	р	
$\chi^2$	2.33	4	0.675	
N	149			

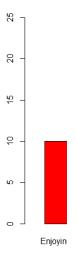


Figure 2 Purpose of visiting the store.

A chi square test was conducted to test the null hypothesis at There is no significant difference between D-Mart and Metro in purpose of visiting the store and it was found that  $\chi 2$  (5,149)=2.33 with P value 0.675this Means we may accept the null hypothesis with 67% confidence and we may conclude that there is no significant difference between D-Mart and Metro in purpose of visiting the store and that was shown in figure 2

### (iii) H3<sub>0</sub>: There is no association between income level of the customer and the purpose for which he visits the retail stores.

To Test the above hypothesis, we shall use chi-square test of association.

**Table 5**: Visiting the retail stores with respect to income level

COMPANY	Above Rs20,000	Below Rs5000	Between Rs10,001- 15,000	Between Rs15,001 to 20,000	Between Rs5001- 10,000	Total
D-MART	0	10	12	16	26	79
METRO	1	7	6	17	22	70
TOTAL	1	17	18	33	48	149

**Table 6:**  $\chi^2$  -Tests

	Value	df	р
$\chi^2$	12.2	5	0.032
N	149		

doi:10.1088/1742-6596/1139/1/012039

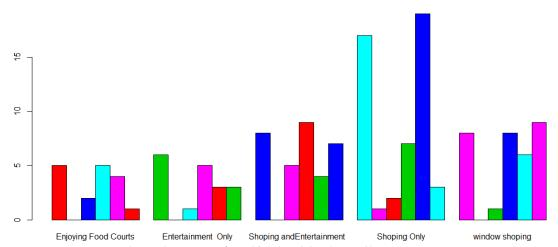


Figure 3: Purpose for which he visits the retail stores.

A chi square test was conducted to test the null hypothesis at There is no association between income level of the customer and the purpose for which he visits the retail stores. and it was found that  $\chi^2$  (5,149) = 12.2 with P value 0.032 this Means we may reject the null hypothesis with 97% confidence and we conclude that there is strong association between income level and purpose for which he visits the retail stores in D-Mart and Metro and that was shown in figure 3.

### (iv) $H4_0$ : The average expenditure of customer in retail store is not in the range of Rs 10,000-15000

Table 7: One Sample T-Test

		statistic	df	P
Income	Student's t	-2.77	148	0.006
Level	Mann-Whitney U	2232		0.002

Note 1:  $H\square$  population mean  $\neq 4$ 

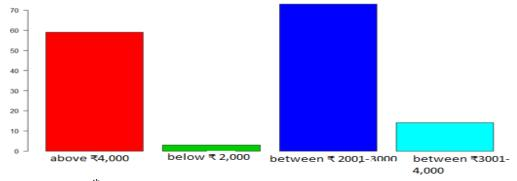


Figure 4<sup>th</sup> expenditure range of Rs 10,000-15000

doi:10.1088/1742-6596/1139/1/012039

The test was conducted to test the null hypothesis that the average expenditure of customer in retail store is not in the range of Rs10,000-15000, and one sample t-test (df 148) was conducted and the test static value is found to be -2.77 corresponding P-value is 0.006 thus we reject the null hypothesis with 99.94 confidence level. We conclude that average expenditure of the customer in the retail store is in the there is strong association between income level and purpose for which he visits the retail stores in D-Mart and Metro and that was shown in figure. 4.

### (v). H5<sub>0</sub>: There is no significant difference in average expenditure of the customer between D-Mart and Metro

**Table 8:** Independent Samples T-Test

		statistic	df	P
Income Level	Student's t	-1.65	147	0.101
	Mann-Whitney U	2278		0.057

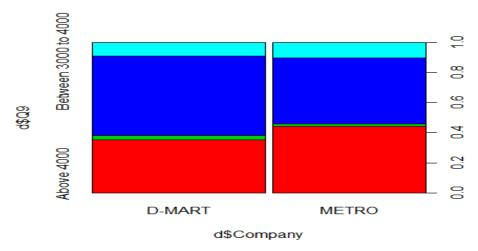


Figure 5Significant difference in average expenditure

The test was conducted to test the null hypothesis There is no significant difference in average expenditure of the customer between D-Mart and Metro, one sample t-test (df 147) was conducted and the test static value is found to be -1.65 corresponding P-value is 0.101 thus we accept the null hypothesis with 99 confidence level. We conclude that average expenditure of the customer in the retail store is in the there is strong association between income level and purpose for which he visits the retail stores in D-Mart and Metro and that was shown in figure:5.

### **6. Conclusions Table 9:** Inference

S.No	Hypothesis	P-Value	Decision
1	There is no significant	0.569	accept the null hypothesis with 56%
	difference between D-Mart and		confidence
	Metro with regard to features		
	influencing to shop.		

doi:10.1088/1742-6596/1139/1/012039

2	There is no significant difference between D-Mart and Metro in purpose of visiting the store	0.675	we may accept the null hypothesis with 67% confidence and we may conclude that there is no significant difference between D-Mart and Metro in purpose of visiting the store
3	There is no association between income level of the customer and the purpose for which he visits the retail stores	0.032	we may reject the null hypothesis with 97% confidence and we conclude that there is strong association between income level and purpose for which he visits the retail stores in D-Mart and Metro
4	The average expenditure of customer in retail store is not in the range of Rs 10,000-15000	0.006 And 0.002	reject the null hypothesis with 99.94 confidence level. We conclude that average expenditure of the customer in the retail store is in the there is strong association between income level and purpose for which he visits the retail stores in D-Mart and Metro
5	There is no significant difference in average expenditure of the customer between D-Mart and Metro	0,101 And 0.057	we accept the null hypothesis with 99 confidence level.

#### References

- [1] Aaker L J 1997 Dimensions of brand personality. *Journal of Marketing Research American Marketing Association* **34** pp 347-356
- [2] Arpan K 2011Brand personality dimensions. *Business Fundas*.

  http://businessfundas.com/2011/brand-personality-dimensions/ Accessed on 3http://business-/January 2015
- [3] Perreau F 2014 The Consumer Factor *The Consumer Buying Decision Process*. http://theconsumerfactor.com/en/5-stages-consumer-buyingdecisionprocess/ Accessed on 29December 2014.
- [4] Srinivasa Rao D, Bhoganadam and Syamala 2016 A study on socio-cultural factors affecting entrepreneurial activity: A conceptual framework. Man in India 96 pp 1585-1598
- [5] Jha NK 2008 Research Methodology *Abhisek Publications*.
- [6] Mallik S 2009 Brand management. Book Enclave.