

Peer Reviewed Review openaccess

A survey of band selection techniques for hyperspectral image classification

Shrutika S. Sawant and Manoharan Prabukumar*

School of Information Technology & Engineering, Vellore Institute of Technology, Vellore, India.

Contacts

S.S. Sawant: shrutika.sawant1@gmail.com, https://orcid.org/0000-0002-1532-947X M. Prabukumar: mprabukumar@vit.ac.in https://orcid.org/0000-0002-8127-653X

Hyperspectral images usually contain hundreds of contiguous spectral bands, which can precisely discriminate the various spectrally similar classes. However, such high-dimensional data also contain highly correlated and irrelevant information, leading to the curse of dimensionality (also called the Hughes phenomenon). It is necessary to reduce these bands before further analysis, such as land cover classification and target detection. Band selection is an effective way to reduce the size of hyperspectral data and to overcome the curse of the dimensionality problem in ground object classification. Focusing on the classification task, this article provides an extensive and comprehensive survey on band selection techniques describing the categorisation of methods, methodology used, different searching approaches and various technical difficulties, as well as their performances. Our purpose is to highlight the progress attained in band selection techniques for hyperspectral image classification and to identify possible avenues for future work, in order to achieve better performance in real-time operation.

Keywords: hyperspectral image, dimensionality reduction, band selection, classification

Introduction

The hyperspectral imaging technology discussed here captures a scene by using various imaging spectrometer sensors [e.g. Airborne Visible Infrared Imaging Spectrometer (AVIRIS), EO-1 Hyperion, Reflective Optical System Imaging Spectrometer (ROSIS) and HyMap] over wavelengths ranging from the visible to the near infrared (VNIR). This range offers detailed spectral information about ground objects in several continuous spectral bands (from tens to several hundreds). Because of their high spectral resolution, hyperspectral images offer a very high discrimination ability between similar

ground cover objects.² However, the large number of bands brings the curse of dimensionality, which diminishes the discriminating ability of the hyperspectral data as the dimensionality rises with fewer labelled training samples.³⁻⁵ This problem is also referred to as the "Hughes phenomenon".⁶ Furthermore, the high dimensionality of the hyperspectral image also carries noisy and redundant information, which increases the computational complexity of the data processing. More importantly, while the data of the complete set of hundreds of spectral bands provide opportunities for a wide range

Correspondence

M. Prabukumar (mprabukumar@vit.ac.in)

Received: 12 October 2019 Revised: 4 April 2020 Accepted: 27 May 2020 Publication: 16 June 2020 doi: 10.1255/jsi.2020.a5 ISSN: 2040-4565

Citation

S.S. Sawant and M. Prabukumar, "A survey on band selection techniques for hyperspectral image classification", *J. Spectral Imaging* **9**, a5 (2020). https://doi.org/10.1255/jsi.2020.a5

© 2020 The Authors

This licence permits you to use, share, copy and redistribute the paper in any medium or any format provided that a full citation to the original paper in this journal is given, the use is not for commercial purposes and the paper is not changed in any way.



of applications, they are not designed for any particular problem. Each band may or may not reveal unique absorption features of the materials of interest in a given problem. Thus, a given band can be a useful feature for one problem, but not for another. Therefore, the original hyperspectral bands are essentially candidate features for a specific application. Dimensionality reduction is an essential task in reducing the number of bands or transforming the data from its original space to a lower-dimensional data space, whilst preserving the desired information from the original data.^{7,8}

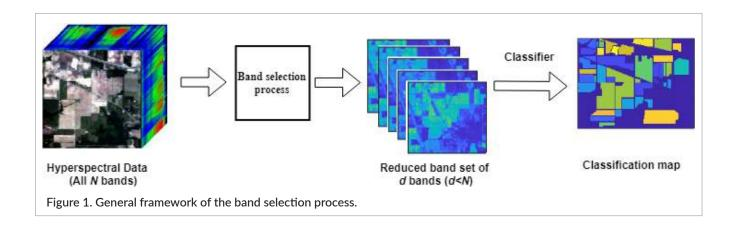
In general, there are two approaches to reducing the dimensionality of hyperspectral data: feature extraction and band (also called feature) selection. Feature extraction approaches transform original feature space into new feature space, which loses the physical significance of the bands but preserves more discriminative information needed for further analysis. 9-20 In the band selection method, a set of informative bands are selected according to criteria such as information-theoretical approaches (e.g. mutual information, divergence, transformed divergence), distance measures (e.g. Euclidian distance, Bhattacharyya distance, Jeffries-Matusita distance) and searching strategies (e.g. forward selection, backward selection), where the significant physical characteristics of the original spectral bands can be preserved. 21-25 As band selection methods preserve the physical characteristics of the original spectral bands, they are preferred over feature extraction methods. In this review article, the focus is on band selection techniques due to their excellence in practice, including a survey of the approaches suggested by researchers in the past along with their pros and cons.

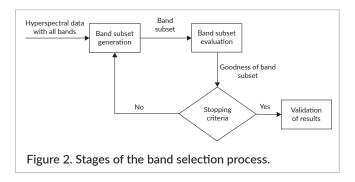
This article provides a summary of various intensive studies addressing band selection approaches for hyperspectral image classification and indicates possible guidelines for future research. The remaining part of the paper is organised into sections providing a brief overview of the band selection process, classification methods that use spectral information only and a summary of the literature survey, followed by an indication of future challenges.

Overview of band selection process

Figure 1 shows the general framework for the band selection process in hyperspectral image processing. In the process of band selection, a subset of a few suitable bands is selected from the original hyperspectral data, where the physical properties of the original data are preserved. Let the hyperspectral image cube be represented as $\chi \in R^{H \times W \times N}$, where H and W are the height and width of the hyperspectral image cube and N is the total number of spectral bands. Assume that k classes in the hyperspectral data are denoted as $\Omega = [\Omega_1, \dots, \Omega_k]$.

In the process of hyperspectral band selection, irrelevant and redundant bands are discarded, because they are not relevant or important with respect to the land cover classes of hyperspectral images. When the number of samples is much less than the number of features, processing of the hyperspectral data becomes challenging, because of the Hughes phenomenon. The general process for band selection consists of four key steps as shown in Figure 2: 1) Band subset generation, 2) Evaluation of band subset, 3) Stopping criteria and 4) Validation of results.





Band subset generation specifies a candidate subset for evaluation in the search space. Two simple concerns are considered for determination of the nature of the band subset generation process. First, band subset generation chooses the starting point of the search process, which guides the search direction. To choose the search starting points, scoring, forward, backward and random methods may be considered. Second, the band selection process is carried out with a specific strategy, such as sequential search or exhaustive search. A newly generated band subset is evaluated using certain evaluation criteria. Many evaluation criteria have been proposed in the literature for determination of the goodness of the candidate subset of features. Finally, to stop the selection process, stop criteria must be determined. The band selection process stops at validation, which is not part of the band

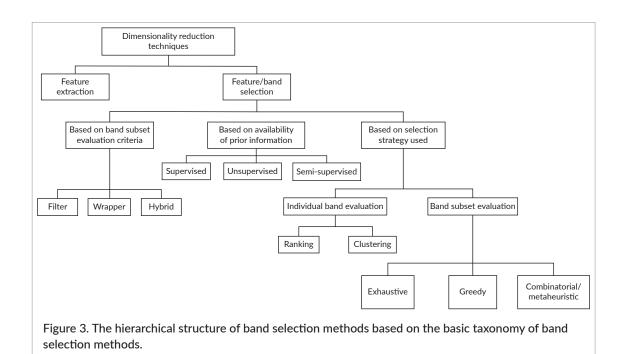
selection process. However, the band selection method must be validated by carrying out different tests and comparisons with previously established results or by comparison with the results of competing methods.

Band selection approaches

The hierarchical structure of band selection methods based on the basic taxonomy of band selection methods is shown in Figure 3. Band selection methods are subcategorised according to subset evaluation criteria, availability of prior information and selection strategy used to create the band subset. A brief introduction of all subcategories is given in the following sections.

Band selection based on band subset evaluation criteria

Based on subset evaluation criteria, band selection techniques are categorised as the filter method, the wrapper method and the hybrid method. The filter approach selects the bands where the selection criteria are independent of the classifiers used, subsequently, to perform classification of the data. However, the wrapper approach performs band selection based on the classification performance of a given classifier, for example, *k*-nearest neighbour, maximum likelihood, support vector



machines (SVM) or logistic regression. The hybrid band selection approach is a combination of the filter and wrapper approaches. Filter approaches are usually faster than wrapper approaches as they have lower computational cost. On the other hand, wrapper approaches usually have better performance than filter approaches as they select more representative bands from the original band set.

Goodness of band subset is evaluated using certain evaluation criteria. These criteria are either dependent or independent of the learning algorithm. Generally, the filter approach uses independent evaluation criteria such as information measures (divergence, entropy or mutual information),^{21,26–28} distance measures [Bhattacharya distance, Kullback–Leibler divergence, Jeffries–Matusita distance, Hausdorff distance or Spectral Angle Mapper (SAM)]^{29–32} and dependency measures (correlation measures, similarity measures).^{33,34} On the other hand, the wrapper approach uses dependent evaluation criteria.^{35–38} Dependent evaluation criteria require a predefined learning algorithm. The performance of the algorithm is used to evaluate the goodness of the band subset, which then determines the optimal subset of bands.

The hyperspectral data consist of discrete spectral bands. To compute the information contained, each band is considered as a discrete random variable *B*. The mathematical expressions of some of the evaluation criteria used for band selection are given below.

Entropy

According to information theory, the amount of information is measured with Shannon entropy. The Shannon entropy of a discrete random variable B with probability distribution p(b) can be written as:

$$H(B) = -\sum_{b \in B} p(b) \log p(b) \tag{1}$$

Subject to

$$\sum_{b \in B} p(b) = 1$$

$$p(b) = \frac{h(b)}{M \times N} \tag{2}$$

where h(b) is a grey-level histogram of band B and the total number of pixels in band B is given by $M \times N$.

Mutual information

The mutual information between two bands, B_m and B_n , with joint probability distribution $p(b_m,b_n)$ and marginal

probability distribution $p(b_m)$ and $p(b_n)$, can be expressed as:

$$I(B_m, B_n) = \sum_{b_m \in B_m, b_n \in B_n} p(b_m, b_n) \log \frac{p(b_m, b_n)}{p(b_m), p(b_n)}$$
(3)

$$p(b_m, b_n) = \frac{h(b_m, b_n)}{M \times N} \tag{4}$$

where $h(b_m,b_n)$ is the grey-level histogram of bands B_m,B_n .

Bhattacharya distance

The Bhattacharya distance between bands B_m and B_n is defined as

$$B_{m,n} = \frac{1}{8} (\mu_m - \mu_n)^T \left(\frac{\Sigma_m + \Sigma_n}{2} \right)^{-1} (\mu_m - \mu_n) + \frac{1}{2} \ln \left(\frac{\left| (\Sigma_m + \Sigma_n) / 2 \right|}{\left| \Sigma_m \right|^{\frac{1}{2}} \left| \Sigma_n \right|^{\frac{1}{2}}} \right)$$
(5)

Here, μ_i and μ_j are band means and Σ_i and Σ_j are band covariance matrices.

Kullback-Leibler divergence

The Kullback-Leibler divergence between bands B_m and B_n is expressed as:

$$B_{m,n} = \sum_{b_m \in B_m, b_n \in B_n} p(b_m, b_n) \log \frac{p(b_m)}{p(b_n)}$$
 (6)

Jeffries-Matusita distance

The Jeffries–Matusita distance between bands B_m and B_n is expressed as:

$$JM_{B_m} = \sqrt{2(1 - e^{B_{m,n}})}$$
 (7)

where $B_{m,n}$ is the Bhattacharya distance calculated using Equation (6).

Hausdorff distance

The Hausdorff distance for band B_m is expressed as:

$$d_{B_m} = \frac{1}{k \times (k-1)} \sum_{i=1}^{k-1} \sum_{j=i+1}^{k} \max \left\{ h(cl_i, cl_j), h(cl_j, cl_i) \right\}$$
 (8)

$$h(cl_{i}, cl_{j}) = \max_{X_{m} \in cl_{i}} \min_{X_{l} \in cl_{j}} ||x_{m} - x_{l}||$$
 (9)

where x_m is the pixel vector associated with class cl_i and x_l is the pixel vector associated with class cl_i .

Correlation coefficient

The correlation coefficient between bands B_m and B_n is expressed as:

$$CC = \frac{Cov(B_m, B_n)}{\sigma_m \sigma_n} \tag{10}$$

where Cov is the covariance between the two bands, σ_m and σ_n are standard deviations of the respective bands.

Overall accuracy

Overall accuracy is a dependent evaluation criterion and is evaluated using a classifier.

Overall accuracy =
$$\frac{\Sigma \operatorname{assess}(Y_i)}{m}$$
 (11)

where m is the total number of pixels in the image and assess(Y_i) is the function used to classify Y_i .

$$assess(Y_i) = \begin{cases} 1; & \text{if classify}(Y_i) = \Omega \\ 0; & \text{otherwise} \end{cases}$$
 (12)

Classify (Y_i) is the function that gives the class of Y_i . For the pixel Y_i with true class, the function assess $(Y_i) = 1$ and 0 otherwise.

Band selection based on availability of prior information

Based on the availability of prior information, the band selection techniques are categorised as supervised band selection, ^{30,35,39,40} semi-supervised band selection ^{23,32,41} or unsupervised band selection. ⁴²⁻⁴⁵

Supervised band selection methods need a collection of labelled data, which is a very costly and time-consuming process to generate. Supervised band selection approaches use an evaluation criterion that maximises the class separability of training data samples with known class labels. With limited labelled samples, the supervised band selection method fails to identify the discriminative bands. As the collection of class information a priori is an expensive and time-consuming task, the unsupervised band selection methods are more suited to band selection in practice. Though the unsupervised band selection approach performs better in the presence of limited unlabelled data, the lack of discriminative information generally leads to an unsatisfactory classification performance. Hence, the semi-supervised approach is gaining attention for band selection. Such methods use both labelled and easily available unlabelled data samples. By using limited labelled and unlabelled samples, semisupervised band selection approaches can combine the advantages of both supervised and unsupervised band selection methods. They be categorised into two types: manifold learning based.⁴⁶ and clustering based.^{47,48}

In recent years, spatial information has been taken into account and some spectral-spatial-based band selection methods have been proposed. These methods have provided significant advantages in terms of improving performance. 49-56 For hyperspectral image processing, spatial information means that we take into account the information from neighbouring pixels when making a decision about the current pixel, thereby potentially improving the decision accuracy. In Reference 23, a semi-supervised learning method is proposed for band selection in hyperspectral imagery. With the introduction of hypergraphs for hyperspectral pixel similarity calculation, a better relationship between multiple samples can be captured than using the traditional graph method; hypergraphs are constructed by incorporating both spectral and spatial spaces. An automatic band selection method is proposed for band selection by exploiting spatial structure to determine the discriminating power of each band. 49 An unsupervised band selection algorithm is proposed in Reference 50 based on spatial information. A band selection method in hyperspectral imagery is proposed in Reference 53 that takes into consideration a few selected cluster average values using the spatial information from each band. A multiple spatial feature extraction and fusion method is proposed in Reference 24 to reduce dimensionality. Using the complementary information of different features, the spatial feature extraction method may be a better choice for reducing the dimensionality of hyperspectral images before band selection. In Reference 56, two semisupervised wrapper-based band selection algorithms are proposed to incorporate spatial information into band selection.

Band selection based on selection strategy used

There are two major approaches to band selection based on selection strategies: individual band evaluation and band subset evaluation. Individual evaluation consists of clustering-based methods. and ranking-based methods. In Individual band evaluation, the score (which signifies the importance of the band) of an individual band is measured according to a certain criterion,

such as non-Gaussianity,²² variance,⁶¹ mutual information⁶² etc. In band subset evaluation, candidate band subsets are created by search strategies such as exhaustive search,⁶³⁻⁶⁷ greedy search⁶⁸⁻⁷¹ and combinatorial or metaheuristic optimisation methods.⁷²⁻⁷⁶

Individual evaluation-based band selection

Clustering-based band selection consists of two steps. First, band subsets are formed by grouping the similar bands and separating dissimilar bands within the clustering framework. In the second step, the centroids of the clusters are then considered as the most representative bands and picked out to constitute the final band subset. Clustering is a commonly used method of selecting discriminative bands and the selected discriminative bands are considered as the cluster centres.⁷⁷ In Reference 78, sparse subspace clustering is used to select the most suitable band subset. In Reference 57, a dual clustering method is proposed by also employing the background information in the clustering procedure. In Reference 79, based on a hierarchical structure, bands are clustered in order to maximise the inter-cluster variance and minimise the intracluster variance. A novel hyperspectral band selection approach is proposed in Reference 80, where a representative band is selected based on maximum weight strategy. However, clustering-based band selection methods focus mainly on redundancy among the bands. Consequently, the most suitable and informative bands may be discarded in the selection process. 34,60,79 In the ranking-based band selection method, bands are selected based on their ranking, in which the rank of each band is first computed according to a definite evaluation criterion (as mentioned above), and then the top-ranked bands are sorted in a sequence to form the subset. The most commonly used ranking methods are maximum variance-based principal component analysis (MVPCA) and information divergence (ID)-based methods. The main disadvantage of the ranking methods is that correlation among bands is ignored while evaluating the discriminating ability of a band. As a result, most of the time, the ranking-based methods select the redundant bands.

To consider both redundancy as well as correlation among the bands, the combination of clustering- and ranking-based methods are discussed.

Subset evaluation-based band selection Hypothetically, a band selection method by exhaustive search is a direct approach and finds the optimum among all possible subsets according to a certain evaluation criterion. If *n* bands exist in the original band set, then the optimal band selection procedure requires the evaluation of 2^n band subsets in order to identify the best subset. However, this procedure is not practical as it is too expensive, time-consuming and essentially impossible. To avoid testing all the possible combinations of bands, which imposes a heavy computational burden when selecting the band subset, greedy search strategies, e.g. Sequential Forward Selection (SFS), Sequential Backward Elimination (SBE), Sequential Forward Floating Selection (SFFS) and Sequential Backward Floating Selection (SBFS), can be used. SFS and SBE are fast; however, they do not permit feedback so that earlier selected bands can be reviewed. Therefore, once a band is selected, it will not be removed in a later iteration. SFFS and SBFS provide enhanced strategies of searching by re-evaluating the selected bands for addition or removal at each iteration.

Over the years, in the literature, numerous band selection approaches have been presented based on optimisation inspired by Nature (also called metaheuristic algorithms) including Ant Bee Colony (ABC), Genetic Algorithms (GA), Particle Swarm Optimisation (PSO), Cuckoo Search (CS) optimisation algorithm, Grey Wolf Optimisation (GWO), Differential Evolution (DE) and so on.^{29,81-84} These methods consider the band selection problem as a combinatorial optimisation problem, which is solved by formulating an appropriate fitness function or objective function. The objective function evaluates the band subsets and returns the degree of their goodness. The objective function needs to be defined carefully as it influences the performance of the system. It can be dependent or independent of the learning algorithm. Hence, the objective function can be modelled by dependent or independent evaluation criteria as mentioned above. Selection of an effective search strategy is very important in band selection. To optimise the objective function, an appropriate optimisation algorithm must be chosen which converges to the global optimum solution and does not get stuck in a local optimum.

Table 1 details the categorisation of band selection approaches in representative papers published on hyperspectral image classification, including the search or selection strategy used, the techniques used and the performance of the system.

Table 1. Categorisation of band selection approaches in representative papers published on hyperspectral image classification.

Band selection			Comments on performance of the				
strategy	References	Technique used	system				
Band subset evaluation based on: Filter							
Band selection based on availability of prior information: Unsupervised							
Ranking	21, 22, 28, 62, 81, 85–105	A score of each band is calculated which is used as a ranking criterion to create a combination of the most discriminative bands. To estimate the relevance of a band, various ranking criteria can be used, such as information theory measures, correlation-based measures and distance-based measures.	Classifier independent. The correlation between bands is not measured during the selection process, which leads to the state where the dependency among the chosen bands is quite high. Highly stable and highly correlated band subsets.				
Clustering	34, 53, 57, 77–80, 98, 106–121	Bands are grouped into clusters by means of K-Means, Fuzzy C-Means and hierarchical clustering, in which the inter-cluster variance is maximised and the intra-cluster variance is minimised. In a second step, a representative band is chosen as the best.	Classifier independent. Considers the dependency among the bands, which gives a less correlated band subset. Sensitive to initial cluster centres, repetitive calculations increase the computational burden.				
Clustering and ranking	58, 60, 122, 123	Both ranking-based and clustering-based techniques are combined in a single framework. Hence, both information content and redundancy among bands are taken into consideration.	Classifier independent. Less correlated and highly stable band subset.				
Clustering + branch and bound search	124	Bands are clustered by a spectral clustering algorithm, then branch and bound search is used to find optimal band subset.	Classifier independent. Sensitive to initial cluster centres.				
Combinatorial/ metaheuristic search	26, 42, 54, 72–76, 125–127	Band selection problem as combinatorial optimisation problem, which is solved by formulating an appropriate fitness or objective function. The objective function is formulated by considering the band separability measures.	Classifier independent.				
Greedy search	25, 31, 33, 44, 45, 50, 61, 68–71, 128–139	Bands are selected using sequential searching such as SFS, SBE, SFFS, SFBS.	Searching an optimal band subset with a sequential band selection process cannot guarantee an optimal solution. Classifier independent.				
Exhaustive search	63-67	Tests all possible combinations of band subsets.	Classifier independent. Excessive computation complexity.				

Greedy search	30, 35, 39,	Uses labelled samples. Bands are	Classifier independent.
,	40	selected using sequential searching	Fails to identify the most highly
		such as SFS, SBE, SFFS, SFBS.	discriminative band within the
		, , ,	limited labelled samples.
Ranking	23, 140	Uses the unlabelled samples to assist	Classifier independent.
		the labelled ones to select highly	Fails to identify the most highly
		discriminative and informative features.	discriminative band within the
			limited labelled samples.
			Highly stable and highly correlated
			band subsets.
Combinatorial/	141	A band subset is produced by using	Classifier independent.
metaheuristic		search techniques and a subset evalua-	Fails to identify the most highly
search		tion process evaluates the goodness of	discriminative band within the
		the corresponding candidate subset by	limited labelled samples.
		some criterion. Objective function used	
		is classifier accuracy.	
		pility of prior information: Semi-supervised	
Exhaustive	32, 46	Uses both unlabelled and labelled sam-	Classifier independent.
search		ples. Tests all possible combinations of	Excessive computation complexity
		band subsets.	
Clustering	47, 48	Bands are clustered by both unlabelled	Sensitive to initial cluster centres.
		and labelled samples according to simi-	Classifier independent.
		larity measures such as the conditional	Less correlated band subset.
		entropy and conditional mutual infor-	
		mation (MI). A representative band from	
C	44	each cluster is selected with value.	Classification days and and
Combinatorial/ metaheuristic	41	Band selection problem as combinatorial optimisation problem, which is	Classifier independent.
search		solved by formulating an appropriate	
Search		fitness or objective function.	
		Objective function is formulated by	
		considering the band separability	
		measures.	
		Band subset evaluation based on: Wrapp	oer
Band selection h	ased on availal	pility of prior information: Supervised	,
Exhaustive	142, 143	Tests all possible combinations of band	Classifier dependent.
search	1,2,1,0	subsets.	Searches all possible combinations
Scarcii		Band selection is achieved through	High computational cost.
		classifier selection.	i nga compatational cost.
Greedy search	70, 144	Bands are selected using sequential	Classifier dependent.
,		searching such as SFS, SBE, SFFS,	High computational cost.
		SFBS.	

Combinatorial/ metaheuristic search	36, 38, 83, 145-156	Band selection problem as combinatorial optimisation problem which is solved by formulating an appropriate fitness or objective function. The objective function is formulated by considering the overall accuracy of the classifier.	Classifier dependent. High computational cost.			
Band selection based on availability of prior information: Unsupervised						
Greedy search	157	Selects band by integrating overall accuracy and redundancy.	Classifier dependent. High computational cost. Highly stable and highly correlated band subsets.			
Band selection based on availability of prior information: Semi-supervised						
Greedy search	56, 158	Uses labelled and unlabelled samples, and sequential search strategy. Band subset evaluation based on: Hybri	Classifier dependent. High computational cost. id			
Clustering/ combinatorial/ metaheuristic search	29, 159, 160	Combines both filter and wrapper methods.	Sensitive to initial cluster centres. Classifier dependent. High computational cost.			

Discussion and conclusion

The selection of suitable and highly discriminative bands is essential for hyperspectral image processing, as hyperspectral images consist of hundreds of highly correlated spectral bands. However, classification performance is restricted by the availability of the number of labelled samples. In this review article, an overview of various band selection approaches has been presented to address the challenges faced by the current system. In this section, this work is summarised by outlining the research challenges faced by the band selection approaches:

- 1) Most of the band selection approaches select the bands individually, disregarding the relationships among them. Therefore, selected bands fail to represent the characteristics of the original data.
- 2) Water absorption or noisy bands have low-discriminating capability and need to be manually removed. However, the removal of these low-discriminating bands is a very expensive, time-consuming process and requires expert knowledge.
- 3) Noisy bands usually result in large spectral divergence. Noisy bands have fewer intra-band correlations and they tend to be easily selected. However, this may not produce a band subset of suitable bands for the clustering-based approach. Also, clustering-based

- approaches are sensitive to the initial number of clusters, leading to undesirable band subsets.
- 4) Although a combinatorial optimisation search strategy produces a desirable band subset, it is sensitive to the initialisation strategy and may produce an unreliable band subset.
- 5) An appropriate band subset searching strategy which ensures the use of an appropriate learning algorithm is required.
- 6) How to compute the distance between the spectral bands as well as in what way to select the discriminative set of bands are still challenging tasks in hyperspectral band selection.
- 7) How to decide the minimum number of spectral bands is still challenging issue.
- 8) Although ranking-based band selection approaches use different evaluation criteria, they generally select individually informative bands. However, the combination of individually informative bands would result in undesirable band subset. This is due to the fact that selected bands have large amounts of redundant information and provide little extra information.

Therefore, in order to address these challenges, there is a need to develop a suitable and automatic band selection strategy which reduces the size of a hyperspectral image without compromising classification accuracy. Such an automatic band selection strategy should decide the minimum number of bands needed to process the hyperspectral data.

Acknowledgement

The authors thank the Council of Scientific & Industrial Research (CSIR), New Delhi, India, for the award of CSIR-SRF and the Vellore Institute of Technology (VIT) for providing a VIT seed grant for carrying out this research work.

References

- D. Manolakis, D. Marden and G.A. Shaw, "Hyperspectral image processing for automatic target detection applications", *Lincoln Lab. J.* 14(1), 79 (2003).
- 2. T. Sarath, G. Nagalakshmi and S. Jyothi, "A study on hyperspectral remote sensing classifications", in *IJCA Proceedings on International Conference on Information and Communication Technologies ICICT* 3, 5–8 (2014).
- **3.** S.S. Sawant and M. Prabukumar, "Semi-supervised techniques based hyper-spectral image classification: A survey", in 2017 Innovations in Power and Advanced Computing Technologies, i-PACT 2017 (2018). https://doi.org/10.1109/IPACT.2017.8244999
- **4.** J. Richards, *Remote Sensing Digital Image Analysis*. Springer (1999). ISBN: 978-3-642-30062-2
- **5.** S. S. Sawant and M. Prabukumar, "A review on graph-based semi-supervised learning methods for hyperspectral image classification", *Egypt. J. Remote Sens. Sp. Sci.*, in press (2018). https://doi.org/10.1016/j.ejrs.2018.11.001
- **6.** G.F. Hughes, "On the mean accuracy of statistical pattern recognizers", *IEEE Trans. Inf. Theory* **14(1),** 55 (1968). https://doi.org/10.1109/TIT.1968.1054102
- L.N.P. Boggavarapu and M. Prabukumar, "Hyperspectral image classification fuzzy embedded hyperbolic sigmoid nonlinear principal component and weighted least square approach", J. Appl. Remote Sens. 14(2), 0245011 (2020). https://doi.org/10.1117/1.JRS.14.024501

- **8.** L.N.P. Boggavarapu and M. Prabukumar, "Survey on classification methods for hyper spectral remote sensing imagery", in 2017 International Conference on Intelligent Computing and Control Systems (ICICCS), Madurai, pp. 538–542 (2017). https://doi.org/10.1109/ICCONS.2017.8250520
- R. Vaddi and M. Prabukumar, "Comparative study of feature extraction techniques for hyper spectral remote sensing image classification: A survey", in 2017 International Conference on Intelligent Computing and Control Systems (ICICCS), Madurai, pp. 543–548 (2017). https://doi.org/10.1109/ ICCONS.2017.8250521
- 10. F. Tsai, E.-K.K. Lin and K. Yoshino, "Spectrally segmented principal component analysis of hyperspectral imagery for mapping invasive plant species", Int. J. Remote Sens. 28(5), 1023 (2007). https://doi.org/10.1080/01431160600887706
- **11.** X. Junshi, J. Chanussot, D. Peijun and H. Xiyan, "(Semi-) supervised probabilistic principal component analysis for hyperspectral remote sensing image classification", *IEEE J. Sel. Top. Appl. Earth Obs. Remote Sens.* **7(6)**, 2224 (2014). https://doi.org/10.1109/JSTARS.2013.2279693
- **12.** A. Villa, J.A. Benediktsson, J. Chanussot and C. Jutten, "Hyperspectral image classification with independent component discriminant analysis", *IEEE Trans. Geosci. Remote Sens.* **49(12)**, 4865 (2011). https://doi.org/10.1109/TGRS.2011.2153861
- **13.** L.N.P. Boggavarapu and P. Manoharan, Classification of Hyper Spectral Remote Sensing Imagery Using Intrinsic Parameter Estimation. Springer International Publishing (2020).
- **14.** M. Fauvel, J. Chanussot and J.A. Benediktsson, "Kernel principal component analysis for the classification of hyperspectral remote sensing data over urban areas", *EURASIP J. Adv. Signal Process.* **2009**, 783194 (2009). https://doi.org/10.1155/2009/783194
- 15. R. Vaddi and P. Manoharan, "Hyperspectral image classification using CNN with spectral and spatial features integration", *Infrared Phys. Technol.* 107, 103296 (2020). https://doi.org/10.1016/j.infrared.2020.103296
- **16.** T.V. Bandos, L. Bruzzone and G. Camps-Valls, "Classification of hyperspectral images with regularized linear discriminant analysis", *IEEE Trans*.

- Geosci. Remote Sens. **47(3)**, 862 (2009). https://doi.org/10.1109/TGRS.2008.2005729
- **17.** B.C. Kuo and D.A. Landgrebe, "Nonparametric weighted feature extraction for classification", *IEEE Trans. Geosci. Remote Sens.* **42(5),** 1096 (2004). https://doi.org/10.1109/TGRS.2004.825578
- **18.** M. Prabukumar and S.S. Sawant, "Band clustering using expectation maximization algorithm and weighted average fusion-based feature extraction for hyperspectral image classification", *J. Appl. Remote Sens.* **12(04),** 12 (2018). https://doi.org/10.1117/1.JRS.12.046015
- 19. M. Prabukumar, S. Sawant, S. Samiappan and L. Agilandeeswari, "Three-dimensional discrete cosine transform-based feature extraction for hyperspectral image classification", J. Appl. Remote Sens. 12(4), 046010 (2018). https://doi.org/10.1117/1.JRS.12.046010
- **20.** R. Vaddi and P. Manoharan, *Probabilistic PCA Based Hyper Spectral Image Classification for Remote Sensing Applications*. Springer International Publishing (2020).
- **21.** C.I. Chang, "A joint band prioritization and band decorrelation approach to band selection for hyperspectral image classification", *IEEE Trans. Geosci. Remote Sens.* **37(6),** 2631 (1999). https://doi.org/10.1109/36.803411
- **22.** C.I. Chang and S. Wang, "Constrained band selection for hyperspectral imagery", *IEEE Trans. Geosci. Remote Sens.* **44(6)**, 1575 (2006). https://doi.org/10.1109/TGRS.2006.864389
- 23. X. Bai, Z. Guo, Y. Wang, Z. Zhang and J. Zhou, "Semisupervised hyperspectral band selection via spectral-spatial hypergraph model", *IEEE J. Sel. Top. Appl. Earth Obs. Remote Sens.* 8(6), 2774 (2015). https://doi.org/10.1109/JSTARS.2015.2443047
- **24.** X. Cao, Y. Ji, L. Wang, B. Ji, L. Jiao and J. Han, "Fast hyperspectral band selection based on spatial feature extraction", *J. Real-Time Image Process.* **15(3)**, 555 (2018). https://doi.org/10.1007/s11554-018-0777-9
- **25.** C. Yu, M. Song and C.-I. Chang, "Band subset selection for hyperspectral image classification", *Remote Sens.* **10(1)**, 113 (2018). https://doi.org/10.3390/rs10010113
- **26.** J. Tschannerl, J. Ren, P. Yuen, G. Sun, H. Zhao, Z. Yang, Z. Wang and S. Marshall, "MIMR-DGSA: Unsupervised hyperspectral band selection based on information theory and a modified

- discrete gravitational search algorithm", *Inf. Fusion* **51(February)**, 189 (2019). https://doi.org/10.1016/j.inffus.2019.02.005
- 27. K. Bhardwaj and S. Patra, "An unsupervised technique for optimal feature selection in attribute profiles for spectral-spatial classification of hyperspectral images", *ISPRS J. Photogramm. Remote Sens.* 138, 139 (2018). https://doi.org/10.1016/j.isprsjprs.2018.02.005
- **28.** P. Gao, J. Wang, H. Zhang and Z. Li, "Boltzmann entropy-based unsupervised band selection for hyperspectral image classification", *IEEE Geosci. Remote Sens. Lett.* **16(3)**, 462 (2019). https://doi.org/10.1109/LGRS.2018.2872358
- **29.** S.A. Medjahed, T. Ait Saadi, A. Benyettou and M. Ouali, "Gray Wolf Optimizer for hyperspectral band selection", *Appl. Soft Comput.* **40**, 178 (2016). https://doi.org/10.1016/j.asoc.2015.09.045
- **30.** H. Su, Q. Du, G. Chen and P. Du, "Optimized hyperspectral band selection using particle swarm optimization", *IEEE J. Sel. Top. Appl. Earth Obs. Remote Sens.* **7(6)**, 2659 (2014). https://doi.org/10.1109/JSTARS.2014.2312539
- **31.** N. Keshava, "Distance metrics and band selection in hyperspectral processing with applications to material identification and spectral libraries", *IEEE Trans. Geosci. Remote Sens.* **42(7),** 1552 (2004). https://doi.org/10.1109/TGRS.2004.830549
- **32.** J. Bai, S. Xiang, L. Shi and C. Pan, "Semisupervised pair-wise band selection for hyperspectral images", *IEEE J. Sel. Top. Appl. Earth Obs. Remote Sens.* **8(6)**, 2798 (2015). https://doi.org/10.1109/JSTARS.2015.2424433
- 33. W. Zhang, X. Li and L. Zhao, "A fast hyperspectral feature selection method based on band correlation analysis", *IEEE Geosci. Remote Sens. Lett.* 15(11), 1750 (2018). https://doi.org/10.1109/LGRS.2018.2853805
- **34.** Y. Qian, F. Yao and S. Jia, "Band selection for hyperspectral imagery using affinity propagation", *IET Comput. Vis.* **3(4)**, 213 (2009). https://doi.org/10.1049/iet-cvi.2009.0034
- **35.** Y. Xu, Q. Du and N.H. Younan, "Particle swarm optimization-based band selection for hyperspectral target detection", *IEEE Geosci. Remote Sens. Lett.* **14(4),** 554 (2017). https://doi.org/10.1109/LGRS.2017.2658666

- **36.** A. Ghosh, A. Datta and S. Ghosh, "Self-adaptive differential evolution for feature selection in hyperspectral image data", *Appl. Soft Comput.* **13(4)**, 1969 (2013). https://doi.org/10.1016/j.asoc.2012.11.042
- **37.** U.P. Shukla and S.J. Nanda, "A binary social spider optimization algorithm for unsupervised band selection in compressed hyperspectral images", *Expert Syst. Appl.* **97,** 336 (2018). https://doi.org/10.1016/j.eswa.2017.12.034
- **38.** R.Y.M. Nakamura, L.M.G. Fonseca, J.A.d. Santos, R.d.S. Torres, X. Yang and J.P. Papa, "Nature-inspired framework for hyperspectral band selection", *IEEE Trans. Geosci. Remote Sens.* **52(4)**, 2126–2137 (2014). https://doi.org/10.1109/TGRS.2013.2258351
- **39.** B. Guo, R.I. Damper, S.R. Gunn and J.D.B. Nelson, "Improving hyperspectral band selection by constructing an estimated reference map", *J. Appl. Remote Sens.* **8(1),** 083692 (2014). https://doi.org/10.1117/1.JRS.8.083692
- **40.** H. Yang, Q. Du, H. Su and Y. Sheng, "An efficient method for supervised hyperspectral band selection", *IEEE Geosci. Remote Sens. Lett.* **8(1),** 138 (2011). https://doi.org/10.1109/LGRS.2010.2053516
- **41.** J. Feng, L. Jiao, F. Liu, T. Sun and X. Zhang, "Mutual-information-based semi-supervised hyperspectral band selection with high discrimination, high information, and low redundancy", *IEEE Trans. Geosci. Remote Sens.* **53(5)**, 2956 (2015). https://doi.org/10.1109/TGRS.2014.2367022
- 42. S.S. Sawant and P. Manoharan, "New framework for hyperspectral band selection using modified winddriven optimization algorithm", *Int. J. Remote Sens.* 40(20), 7852 (2019). https://doi.org/10.1080/01431 161.2019.1607609
- **43.** S.S. Sawant and P. Manoharan, "Unsupervised band selection based on weighted information entropy and 3D discrete cosine transform for hyperspectral image classification", *Int. J. Remote Sens.* **41(10)**, 3948 (2020). https://doi.org/10.1080/01431161.2019.17111242
- **44.** H. Yang, Q. Du and G. Chen, "Unsupervised hyperspectral band selection using graphics processing units", *IEEE J. Sel. Top. Appl. Earth Obs. Remote Sens.* **4(3)**, 660 (2011). https://doi.org/10.1109/JSTARS.2011.2120598
- **45.** S. Jia, Z. Ji, Y. Qian and L. Shen, "Unsupervised band selection for hyperspectral imagery classification without manual band removal", *IEEE J. Sel. Top. Appl.*

- *Earth Obs. Remote Sens.* **5(2),** 531 (2012). https://doi.org/10.1109/JSTARS.2012.2187434
- **46.** L. Chen, R. Huang and W. Huang, "Graph-based semi-supervised weighted band selection for classification of hyperspectral data", in 2010 International Conference on Audio, Language and Image Processing, Shanghai, pp. 1123–1126 (2010). https://doi.org/10.1109/ICALIP.2010.5685086
- **47.** L. Jiao, J. Feng, F. Liu, T. Sun and X. Zhang, "Semisupervised affinity propagation based on normalized trivariable mutual information for hyperspectral band selection", *IEEE J. Sel. Top. Appl. Earth Obs. Remote Sens.* **8(6),** 2760 (2015). https://doi.org/10.1109/JSTARS.2014.2371931
- **48.** R. Huang, L. Yang and Z. Lv, "Unlabeled sample reduction in semi-supervised graph-based band selection for hyperspectral image classification", in 2013 Seventh International Conference on Image and Graphics, Qingdao, pp. 414–417 (2013). https://doi.org/10.1109/ICIG.2013.88
- **49.** X. Cao, B. Wu, D. Tao and L. Jiao, "Automatic band selection using spatial-structure information and classifier-based clustering", *IEEE J. Sel. Top. Appl. Earth Obs. Remote Sens.* **9(9),** 4352 (2016). https://doi.org/10.1109/JSTARS.2015.2509461
- **50.** X. Cao, J. Han, S. Yang, D. Tao and L. Jiao, "Band selection and evaluation with spatial information", *Int. J. Remote Sens.* **37(19)**, 4501 (2016). https://doi.org/10.1080/01431161.2016.1214301
- **51.** X. Bai, Z. Guo, Y. Wang, Z. Zhang and J. Zhou, "Semisupervised hyperspectral band selection via spectral spatial hypergraph model", *IEEE J. Sel. Top. Appl. Earth Obs. Remote Sens.* **8(6),** 2774 (2015). https://doi.org/10.1109/JSTARS.2015.2443047
- **52.** A. Santara, K. Mani, P. Hatwar, A. Singh, A. Garg, K. Padia and P. Mitra, "Bass net: Band-adaptive spectral-spatial feature learning neural network for hyperspectral image classification", *IEEE Trans. Geosci. Remote Sens.* **55(9)**, 5293 (2017). https://doi.org/10.1109/TGRS.2017.2705073
- **53.** A. Paul, S. Bhattacharya, D. Dutta, J. Raj and V.K. Dadhwal, "Band selection in hyperspectral imagery using spatial cluster mean and genetic algorithms", *Glsci. Remote Sens.* **52(6)**, 643 (2015). https://doi.org/10.1080/15481603.2015.1075180
- **54.** R.N. Patro, S. Subudhi and P.K. Biswal, "Spectral clustering and spatial Frobenius norm-based Jaya optimisation for BS of hyperspectral images", *IET*

- *Image Process.* **13(2),** 307–315 (2019). https://doi.org/10.1049/iet-ipr.2018.5109
- **55.** X. Zheng, Y. Yuan and X. Lu, "Dimensionality reduction by spatial-spectral preservation in selected bands", *IEEE Trans. Geosci. Remote Sens.* **55(9)**, 5185 (2017). https://doi.org/10.1109/TGRS.2017.2703598
- **56.** X. Cao, Y. Ji, T. Liang, Z. Li, X. Li, J. Han and L. Jiao, "A semi-supervised spatially aware wrapper method for hyperspectral band selection", *Int. J. Remote Sens.* **39(12),** 4020 (2018). https://doi.org/10.1080/01431 161.2018.1452065
- **57.** Y. Yuan, J. Lin and Q. Wang, "Dual-clustering-based hyperspectral band selection by contextual analysis", *IEEE Trans. Geosci. Remote Sens.* **54(3)**, 1431 (2016). https://doi.org/10.1109/TGRS.2015.2480866
- **58.** S. Jia, G. Tang, J. Zhu and Q. Li, "A novel ranking-based clustering approach for hyperspectral band selection", *IEEE Trans. Geosci. Remote Sens.* **54(1)**, 88 (2016). https://doi.org/10.1109/TGRS.2015.2450759
- **59.** E. Sarhrouni, A. Hammouch and D. Aboutajdine, "Band selection and classification of hyperspectral images using mutual information: an algorithm based on minimizing the error probability using the inequality of Fano", in 2012 International Conference on Multimedia Computing and Systems, Tangier, pp. 155–159 (2012). https://doi.org/10.1109/ICMCS.2012.6320192
- 60. A. Datta, S. Ghosh and A. Ghosh, "Combination of clustering and ranking techniques for unsupervised band selection of hyperspectral images", *IEEE J. Sel. Top. Appl. Earth Obs. Remote Sens.* 8(6), 2814 (2015). https://doi.org/10.1109/JSTARS.2015.2428276
- **61.** C. Yu, Y. Wang, M. Song and C. Chang, "Class signature-constrained background-suppressed approach to band selection for classification of hyperspectral images", *IEEE Trans. Geosci. Remote Sens.* **57(1)**, 14–31 (2019). https://doi.org/10.1109/TGRS.2018.2850152
- **62.** I. Banit'ouagua, M.A. Kerroum, A. Hammouch and D. Aboutajdine, "Band selection by mutual information for hyper-spectral image classification", *Int. J. Adv. Intell. Paradigms* **8(1)**, 98 (2016). https://doi.org/10.1504/IJAIP.2016.074791
- **63.** Y. Zhan, D. Hu, H. Xing and X. Yu, "Hyperspectral band selection based on deep convolutional neural network and distance density", *IEEE Geosci*.

- Remote Sens. Lett. **14(12)**, 2365 (2017). https://doi.org/10.1109/LGRS.2017.2765339
- **64.** X. Cao, X. Li, Z. Li and L. Jiao, "Hyperspectral band selection with objective image quality assessment", *Int. J. Remote Sens.* **38(12)**, 3656 (2017). https://doi.org/10.1080/01431161.2017.1302110
- **65.** A. Lorencs, I. Mednieks and J. Sinica-Sinavskis, "Selection of informative hyperspectral band subsets based on entropy and correlation", *Int. J. Remote Sens.* **39(20),** 6931 (2018). https://doi.org/10.1080/01431161.2018.1468107
- **66.** X. Du, H. Chen, Z. Liu and C. Yang, "A novel unsupervised bands selection algorithm for hyperspectral image", *Optik* (*Stuttg.*) **158**, 985 (2018). https://doi.org/10.1016/j.ijleo.2018.01.001
- **67.** C.I. Chang, "Spectral inter-band discrimination capacity of hyperspectral imagery", *IEEE Trans*. *Geosci. Remote Sens.* **56(3)**, 1749 (2018). https://doi.org/10.1109/TGRS.2017.2767903
- **68.** S. Li, Y. Zhu, D. Wan and J. Feng, "Spectral similarity-preserving hyperspectral band selection", *Remote Sens. Lett.* **4(10)**, 969–978 (2013). https://doi.org/10.1080/2150704X.2013.822119
- **69.** K. Sun, X. Geng and L. Ji, "An efficient unsupervised band selection method based on an autocorrelation matrix for a hyperspectral image", *Int. J. Remote Sens.* **35(21),** 7458–7476 (2014). https://doi.org/10.1080/01431161.2014.968686
- **70.** V.S.K. Ganesan and S. Vasuki, "Maximin distance based band selection for endmember extraction in hyperspectral images using simplex growing algorithm", *Multimedia Tools Appl.* **77(6)**, 7221 (2018). https://doi.org/10.1007/s11042-017-4630-0
- **71.** W. Zhang, X. Li and L. Zhao, "Hyperspectral band selection based on triangular factorization", *J. Appl. Remote Sens.* **11(2)**, 025007 (2017). https://doi.org/10.1117/1.JRS.11.025007
- **72.** M. Gong, M. Zhang and Y. Yuan, "Unsupervised band selection based on evolutionary multiobjective optimization for hyperspectral images", *IEEE Trans. Geosci. Remote Sens.* **54(1)**, 544 (2016). https://doi.org/10.1109/TGRS.2015.2461653
- **73.** J.-P. Ma, Z.-B. Zheng, Q.-X. Tong and L.-F. Zheng, "An application of genetic algorithms on band selection for hyperspectral image classification", in *Proceedings of the 2003 International Conference on Machine Learning and Cybernetics (IEEE Cat.*

- *No.03EX693*), *Xi'an*, Vol. 5, pp. 2810–2813 (2003). https://doi.org/10.1109/ICMLC.2003.1260030
- **74.** H. Su, B. Yong and Q. Du, "Hyperspectral band selection using improved firefly algorithm", *IEEE Geosci. Remote Sens. Lett.* **13(1)**, 68 (2016). https://doi.org/10.1109/LGRS.2015.2497085
- **75.** J. Feng, L. Jiao, F. Liu, T. Sun and X. Zhang, "Unsupervised feature selection based on maximum information and minimum redundancy for hyperspectral images", *Pattern Recognit.* **51**, 295 (2016). https://doi.org/10.1016/j.patcog.2015.08.018
- 76. J. Feng, L.C. Jiao, X. Zhang and T. Sun, "Hyperspectral band selection based on trivariate mutual information and clonal selection", *IEEE Trans. Geosci. Remote Sens.* 52(7), 4092 (2014). https://doi.org/10.1109/TGRS.2013.2279591
- 77. M.B. Amri, S.I. Benabadji and M.S. Karoui, "Unsupervised hyperspectral band selection by sequential clustering", *Eur. J. Remote Sens.* 52(1), 30–39 (2017). https://doi.org/10.1080/22797254.2 018.1549511
- **78.** W. Sun, L. Zhang, B. Du, W. Li and Y. Mark Lai, "Band selection using improved sparse subspace clustering for hyperspectral imagery classification", *IEEE J. Sel. Top. Appl. Earth Obs. Remote Sens.* **8(6)**, 2784 (2015). https://doi.org/10.1109/JSTARS.2015.2417156
- **79.** A. Martínez-Usó, F. Pla, J.M. Sotoca and P. García-Sevilla, "Clustering-based hyperspectral band selection using information measures", *IEEE Trans. Geosci. Remote Sens.* **45(12),** 4158 (2007). https://doi.org/10.1109/TGRS.2007.904951
- **80.** R. Yang, L. Su, X. Zhao, H. Wan and J. Sun, "Representative band selection for hyperspectral image classification", *J. Vis. Commun. Image Represent.* **48**, 396 (2017). https://doi.org/10.1016/j.jvcir.2017.02.002
- **81.** C. Qi, Z. Zhou, Y. Sun, H. Song, L. Hu and Q. Wang, "Feature selection and multiple kernel boosting framework based on PSO with mutation mechanism for hyperspectral classification", *Neurocomputing* **220**, 181 (2017). https://doi.org/10.1016/j.neucom.2016.05.103
- **82.** S.S. Sawant, M. Prabukumara and S. Samiappan, "A modified Cuckoo Search algorithm based optimal band subset selection approach for hyperspectral image classification", *J. Spectral Imaging* **9**, a6 (2020). https://doi.org/10.1255/jsi.2020.a6

- **83.** S.S. Sawant and P. Manoharan, "Hyperspectral band selection based on metaheuristic optimization approach", *Infrared Phys. Technol.* **107**, 103295 (2020). https://doi.org/10.1016/j.infrared.2020.103295
- **84.** S.B. Serpico and L. Bruzzone, "A new search algorithm for feature selection in hyperspectral remote sensing images", *IEEE Trans. Geosci. Remote Sens.* **39(7),** 1360 (2001). https://doi.org/10.1109/36.934069
- **85.** Y. Feng, Y. Yuan and X. Lu, "A non-negative low-rank representation for hyperspectral band selection", *Int. J. Remote Sens.* **37(19),** 4590 (2016). https://doi.org/10.1080/01431161.2016.1214299
- **86.** X. Xu, Z. Shi and B. Pan, "A new unsupervised hyperspectral band selection method based on multiobjective optimization", *IEEE Geosci. Remote Sens. Lett.* **14(11),** 2112 (2017). https://doi.org/10.1109/LGRS.2017.2753237
- **87.** M. Habermann, V. Fremont and E.H. Shiguemori, "Unsupervised band selection in hyperspectral images using autoencoder", in *9th International Conference on Pattern Recognition Systems* (2018). https://doi.org/10.1049/cp.2018.1282
- **88.** X. Wei, W. Zhu, B. Liao and L. Cai, "Scalable one-pass self-representation learning for hyperspectral band selection", *IEEE Trans. Geosci. Remote Sens.* **57(7)**, 4360 (2019). https://doi.org/10.1109/TGRS.2019.2890848
- **89.** A. Zare and P. Gader, "Hyperspectral band selection and endmember detection using sparsity promoting priors", *IEEE Geosci. Remote Sens. Lett.* **5(2)**, 256–260 (2008). https://doi.org/10.1109/LGRS.2008.915934
- **90.** A.C.S. Santos and H. Pedrini, "A combination of k-means clustering and entropy filtering for band selection and classification in hyperspectral images", *Int. J. Remote Sens.* **37(13),** 3005 (2016). https://doi.org/10.1080/01431161.2016.1192700
- **91.** G. Zhu, Y. Huang, S. Li, J. Tang and D. Liang, "Hyperspectral band selection via rank minimization", *IEEE Geosci. Remote Sens. Lett.* **14(12)**, 2320 (2017). https://doi.org/10.1109/LGRS.2017.2763183
- **92.** D. Yang and W. Bao, "Group lasso-based band selection for hyperspectral image classification", *IEEE Geosci. Remote Sens. Lett.* **14(12),** 2438 (2017). https://doi.org/10.1109/LGRS.2017.2768074
- **93.** Q. Wang, J. Lin and Y. Yuan, "Salient band selection for hyperspectral image classification via

- manifold ranking", *IEEE Trans. Neural Netw. Learn. Syst.* **27(6)**, 1279 (2016). https://doi.org/10.1109/TNNLS.2015.2477537
- **94.** B. Kuo, H. Ho, C. Li and C. Hung, "A kernel-based feature selection method for SVM with RBF kernel for hyperspectral image classification", *IEEE J. Sel. Top. Appl. Earth Obs. Remote Sens.* **7(1),** 317 (2014). https://doi.org/10.1109/JSTARS.2013.2262926
- **95.** R. Zaatour, S. Bouzidi and E. Zagrouba, "Independent component analysis-based band selection techniques for hyperspectral images analysis", *J. Appl. Remote Sens.* **11(2),** 026006 (2017). https://doi.org/10.1117/1.JRS.11.026006
- **96.** R. Huang and M. He, "Band selection based on feature weighting for classification of hyperspectral data", *IEEE Geosci. Remote Sens. Lett.* **2(2),** 156 (2005). https://doi.org/10.1109/LGRS.2005.844658
- **97.** C. Chang and K. Liu, "Progressive band selection of spectral unmixing for hyperspectral imagery", *IEEE Trans. Geosci. Remote Sens.* **52(4),** 2002 (2014). https://doi.org/10.1109/TGRS.2013.2257604
- **98.** A. Sellami, M. Farah, I.R. Farah and B. Solaiman, "Hyperspectral imagery semantic interpretation based on adaptive constrained band selection and knowledge extraction techniques", *IEEE J. Sel. Top. Appl. Earth Obs. Remote Sens.* **11(4)**, 1337 (2018). https://doi.org/10.1109/JSTARS.2018.2798661
- **99.** G. Chen and S.-E. Qian, "Evaluation and comparison of dimensionality reduction methods and band selection", *Can. J. Rem. Sens.* **34(1)**, 26 (2008). https://doi.org/10.5589/m08-007
- **100.** B. Demir and S. Ertürk, "Phase correlation based redundancy removal in feature weighting band selection for hyperspectral images", *Int. J. Remote Sens.* **29(6),** 1801 (2008). https://doi.org/10.1080/01431160701802471
- 101. C. Yu, L. Lee, C. Chang, B. Xue, M. Song and J. Chen, "Band-specified virtual dimensionality for band selection: An orthogonal subspace projection approach", *IEEE Trans. Geosci. Remote Sens.* 56(5), 2822 (2018). https://doi.org/10.1109/TGRS.2017.2784372
- **102.** Q. Du and H. Yang, "Similarity-based unsupervised band selection for hyperspectral image analysis", *IEEE Geosci. Remote Sens. Lett.* **5(4),** 564 (2008). https://doi.org/10.1109/LGRS.2008.2000619
- **103.** R. Liu, H. Wang and X. Yu, "Shared-nearest-neighbor-based clustering by fast search and find

- of density peaks", *Inform. Sci.* **450**, 200 (2018). https://doi.org/10.1016/j.ins.2018.03.031
- **104.** K. Sun, X. Geng and L. Ji, "Exemplar component analysis: A fast band selection method for hyperspectral imagery", *IEEE Geosci. Remote Sens. Lett.* **12(5)**, 998 (2015). https://doi.org/10.1109/LGRS.2014.2372071
- **105.** K. Sun, X. Geng and L. Ji, "A band selection approach for small target detection based on CEM", *Int. J. Remote Sens.* **35(13),** 4589 (2014). https://doi.org/10.1080/2150704X.2014.930196
- **106.** X. Cao, B. Wu, D. Tao and L. Jiao, "Automatic band selection using spatial-structure information and classifier-based clustering", *IEEE J. Sel. Top. Appl. Earth Obs. Remote Sens.* **9(9),** 4352 (2016). https://doi.org/10.1109/JSTARS.2015.2509461
- **107.** M. Zhang, J. Ma and M. Gong, "Unsupervised hyperspectral band selection by fuzzy clustering with particle swarm optimization", *IEEE Geosci. Remote Sens. Lett.* **14(5)**, 773 (2017). https://doi.org/10.1109/LGRS.2017.2681118
- **108.** C. Yang, L. Bruzzone, H. Zhao, Y. Tan and R. Guan, "Superpixel-based unsupervised band selection for classification of hyperspectral images", *IEEE Trans. Geosci. Remote Sens.* **56(12),** 1 (2018). https://doi.org/10.1080/2150704X.2014.930196
- **109.** W. Yu, M. Zhang and Y. Shen, "Combined FATEMD-based band selection method for hyperspectral images", *IET Image Process.* **13(2)**, 287 (2019). https://doi.org/10.1049/iet-ipr.2018.5550
- 110. J. Wang, K. Zhang, P. Wang, K. Madani and C. Sabourin, "Unsupervised band selection using block-diagonal sparsity for hyperspectral image classification", *IEEE Geosci. Remote Sens. Lett.* 14(11), 2062 (2017). https://doi.org/10.1109/LGRS.2017.2751082
- **111.** Q. Wang, F. Zhang and X. Li, "Optimal clustering framework for hyperspectral band selection", *IEEE Trans. Geosci. Remote Sens.* **56(10)**, 5910 (2018). https://doi.org/10.1109/TGRS.2018.2828161
- 112. X. Wei, W. Zhu, B. Liao and L. Cai, "Matrix-based margin-maximization band selection with data-driven diversity for hyperspectral image classification", *IEEE Trans. Geosci. Remote Sens.* 56(12), 7294 (2018). https://doi.org/10.1109/TGRS.2018.2849981
- **113.** P. Hu, X. Liu, Y. Cai and Z. Cai, "Band selection of hyperspectral images using multiobjective

- optimization-based sparse self-representation", *IEEE Geosci. Remote Sens. Lett.* **16(3),** 452 (2019). https://doi.org/10.1109/LGRS.2018.2872540
- **114.** W. Xia, B. Wang and L. Zhang, "Band selection for hyperspectral imagery: A new approach based on complex networks", *IEEE Geosci. Remote Sens. Lett.* **10(5)**, 1229 (2013). https://doi.org/10.1109/LGRS.2012.2236819
- 115. X. Luo, R. Xue and J. Yin, "Information-assisted density peak index for hyperspectral band selection", *IEEE Geosci. Remote Sens. Lett.* 14(10), 1870 (2017). https://doi.org/10.1109/LGRS.2017.2741494
- **116.** C. Cariou, K. Chehdi and S. Le Moan, "BAND CLUST: An unsupervised band reduction method for hyperspectral remote sensing", *IEEE Geosci. Remote Sens. Lett.* **8(3),** 1 (2010). https://doi.org/10.1109/LGRS.2010.2091673
- **117.** S. Rashwan and N. Dobigeon, "A split-and-merge approach for hyperspectral band selection", *IEEE Geosci. Remote Sens. Lett.* **14(8)**, 1378 (2017). https://doi.org/10.1109/LGRS.2017.2713462
- **118.** H. Zhai, H. Zhang, L. Zhang and P. Li, "Laplacian-regularized low-rank subspace clustering for hyperspectral image band selection", *IEEE Trans. Geosci. Remote Sens.* **57(3)**, 1723 (2018). https://doi.org/10.1109/TGRS.2018.2868796
- **119.** F. Zhang, Q. Wang and X. Li, "Hyperspectral image band selection via global optimal clustering", in 2017 IEEE International Geoscience and Remote Sensing Symposium (IGARSS), Fort Worth, TX, pp. 1–4 (2017). https://doi.org/10.1109/IGARSS.2017.8126818
- **120.** L. Wang, X. Jia and Y. Zhang, "A novel geometry-based feature-selection technique for hyperspectral imagery", *IEEE Geosci. Remote Sens. Lett.* **4(1),** 171 (2007). https://doi.org/10.1109/LGRS.2006.887142
- **121.** H. Li, S. Xiang, Z. Zhong, K. Ding and C. Pan, "Multicluster spatial – spectral unsupervised feature selection for hyperspectral image classification", *IEEE Geosci. Remote Sens. Lett.* **12(8),** 1660 (2015). https://doi.org/10.1109/LGRS.2015.2418232
- **122.** X. Luo, Z. Shen, R. Xue and H. Wan, "Unsupervised band selection method based on importance-assisted column subset selection", *IEEE Access* **7**, 517 (2019). https://doi.org/10.1109/ACCESS.2018.2885545

- **123.** W. Sun and Q. Du, "Graph-regularized fast and robust principal component analysis for hyperspectral band selection", *IEEE Trans. Geosci. Remote Sens.* **56(6)**, 3185 (2018). https://doi.org/10.1109/TGRS.2018.2794443
- 124. S. Li, J. Qiu, X. Yang, H. Liu, D. Wan and Y. Zhu, "A novel approach to hyperspectral band selection based on spectral shape similarity analysis and fast branch and bound search", *Eng. Appl. Artif. Intell.*27, 241 (2014). https://doi.org/10.1016/j.engap-pai.2013.07.010
- **125.** L.-l. Mu, C.-z. Zhang, P.-f. Chi and L. Liu, "A band selection method of hyperspectral remote sensing based on particle frog leaping algorithm", *Optoelectron. Lett.* **14(4),** 316 (2018). https://doi.org/10.1007/s11801-018-8028-7
- **126.** F. Xie, F. Li, C. Lei, J. Yang and Y. Zhang, "Unsupervised band selection based on artificial bee colony algorithm for hyperspectral image classification", *Appl. Soft Comput.* **75**, 428 (2019). https://doi.org/10.1016/j.asoc.2018.11.014
- **127.** M. Zhang, M. Gong and Y. Chan, "Hyperspectral band selection based on multi-objective optimization with high information and low redundancy", *Appl. Soft Comput.* **70,** 604 (2018). https://doi.org/10.1016/j.asoc.2018.06.009
- **128.** X. Jiang, L. Zhang, J. Liu and S. Li, "Maximum simplex volume: an efficient unsupervised band selection method for hyperspectral image", *IET Comput. Vis.* **13(2)**, 233 (2019). https://doi.org/10.1049/iet-cvi.2018.5143
- **129.** S.A. Medjahed, T. Ait Saadi, A. Benyettou and M. Ouali, "A new post-classification and band selection frameworks for hyperspectral image classification", *Egypt. J. Remote Sens. Space Sci.* **19(2),** 163 (2016). https://doi.org/10.1016/j.ejrs.2016.09.003
- **130.** L. Xie, G. Li, L. Peng, Q. Chen, Y. Tan and M. Xiao, "Band selection algorithm based on information entropy for hyperspectral image classification", *J. Appl. Remote Sens.* **11(2)**, 026018 (2017). https://doi.org/10.1117/1.JRS.11.026018
- **131.** Y. Liu, H. Xie, Y. Chen, K. Tan, L. Wang and W. Xie, "Neighborhood mutual information and its application on hyperspectral band selection for classification", *Chemometr. Intell. Lab. Syst.* **157**, 140 (2016). https://doi.org/10.1016/j.chemolab.2016.07.009
- **132.** T. Imbiriba, J.C.M. Bermudez and C. Richard, "Band selection for nonlinear unmixing of hyperspectral

- images as a maximal clique problem", *IEEE Trans. Image Process.* **26(5)**, 2179–2191 (2017). https://doi.org/10.1109/TIP.2017.2676344
- **133.** D. Song, B. Liu, X. Li, S. Chen, L. Li, M. Ma and Y. Zhang, "Hyperspectral data spectrum and texture band selection based on the subspace-rough set method", *Int. J. Remote Sens.* **36(8)**, 2113 (2015). https://doi.org/10.1080/01431161.2015.1034892
- **134.** W. Zhang, X. Li and L. Zhao, "Band priority index: a feature selection framework for hyperspectral imagery", *Remote Sens.* **10(7)**, 1095 (2018). https://doi.org/10.3390/rs10071095
- **135.** W. Zhang, X. Li, Y. Dou and L. Zhao, "A geometry-based band selection approach for hyperspectral image analysis", *IEEE Trans. Geosci. Remote Sens.* **56(8)**, 4318 (2018). https://doi.org/10.1109/TGRS.2018.2811046
- **136.** X. Jiang, J. Lin, J. Liu, S. Li and Y. Zhang, "A coarse-to-fine optimization for hyperspectral band selection", *IEEE Geosci. Remote Sens. Lett.* **16(4)**, 638 (2019). https://doi.org/10.1109/LGRS.2018.2878033
- **137.** G. Zhu, Y. Huang, J. Lei, Z. Bi and F. Xu, "Unsupervised hyperspectral band selection by dominant set extraction", *IEEE Trans. Geosci. Remote Sens.* **54(1)**, 227 (2016). https://doi.org/10.1109/TGRS.2015.2453362
- **138.** Y. Yuan, G. Zhu and Q. Wang, "Hyperspectral band selection by multitask sparsity pursuit", *IEEE Trans. Geosci. Remote Sens.* **53(2)**, 631 (2015). https://doi.org/10.1109/TGRS.2014.2326655
- 139. X. Geng, K. Sun, L. Ji and Y. Zhao, "A fast volume-gradient-based band selection method for hyper-spectral image", *IEEE Trans. Geosci. Remote Sens.* 52(11), 7111 (2014). https://doi.org/10.1109/TGRS.2014.2307880
- **140.** S. Feng, Y. Itoh, M. Parente and M.F. Duarte, "Hyperspectral band selection from statistical wavelet models", *IEEE Trans. Geosci. Remote Sens.* **55(4)**, 2111 (2017). https://doi.org/10.1109/TGRS.2016.2636850
- **141.** M. Pedergnana, P.R. Marpu, M.D. Mura, J.A. Benediktsson and L. Bruzzone, "A novel technique for optimal feature selection in attribute profiles based on genetic algorithms", *IEEE Trans. Geosci. Remote Sens.* **51(6)**, 3514 (2013). https://doi.org/10.1109/TGRS.2012.2224874

- **142.** H. Peng, F. Long and C. Ding, "Feature selection based on mutual information: criteria of maxdependency, max-relevance, and min-redundancy", *IEEE Trans. Pattern Anal. Mach. Intell.* **27(8)**, 1226 (2005). https://doi.org/10.1109/TPAMI.2005.159
- **143.** S. Li, Z. Zheng, Y. Wang, C. Chang and Y. Yu, "A new hyperspectral band selection and classification framework based on combining multiple classifiers", *Pattern Recognit. Lett.* **83**, 152 (2016). https://doi.org/10.1016/j.patrec.2016.05.013
- **144.** S.B. Serpico and G. Moser, "Extraction of spectral channels from hyperspectral images for classification purposes", *IEEE Trans. Geosci. Remote Sens.* **45(2)**, 484 (2007). https://doi.org/10.1109/TGRS.2006.886177
- 145. P. Pahlavani, M. Hasanlou and S.T. Nahr, "Band selection and dimension estimation for hyperspectral imagery—A new approach based on invasive weed optimization", *Photonirvachak (Dehra Dun)* 45(1), 11 (2017). https://doi.org/10.1007/s12524-016-0577-2
- **146.** M. Wang, Y. Wan, Z. Ye, X. Gao and X. Lai, "A band selection method for airborne hyperspectral image based on chaotic binary coded gravitational search algorithm", *Neurocomputing* **273**, 57 (2018). https://doi.org/10.1016/j.neucom.2017.07.059
- **147.** M. Wang, C. Wu, L. Wang, D. Xiang and X. Huang, "A feature selection approach for hyperspectral image based on modified ant lion optimizer", *Knowl. Base. Syst.* **168**, 39 (2019). https://doi.org/10.1016/j.knosys.2018.12.031
- **148.** L. Hu, C. Qi, S. Chen and Q. Wang, "An improved heuristic optimization algorithm for feature learning based on morphological filtering and its application", *IEEE Access* **6**, 22754 (2018). https://doi.org/10.1109/ACCESS.2018.2827403
- **149.** M. Xu, Q. Sun, Z. He and J. Shi, "Band selection for hyperspectral images based on particle swarm optimization and differential evolution algorithms with hybrid encoding", *J. Comput. Meth. Sci. Eng.* **16(3)**, 629 (2016). https://doi.org/10.3233/JCM-160645
- **150.** Z. Zhu, Z. Ji and S. Jia, "Memetic ant colony optimization for band selection of hyperspectral imagery classification", in 2010 Chinese Conf. Pattern Recognition, CCPR 2010 Proc., pp. 1–16 (2010). https://doi.org/10.1109/CCPR.2010.5659284

- **151.** A. Zhang, P. Ma, S. Liu, G. Sun, H. Huang, J. Zabalza, Z. Wang and C. Lin, "Hyperspectral band selection using crossover-based gravitational search algorithm", *IET Image Process.* **13(2)**, 280–286 (2019). https://doi.org/10.1049/iet-ipr.2018.5362
- **152.** M. Xu, J. Shi, W. Chen, J. Shen, H. Gao and J. Zhao, "A band selection method for hyperspectral image based on particle swarm optimization algorithm with dynamic sub-swarms", *J. Signal Process. Syst.* **90(8–9),** 1269 (2018). https://doi.org/10.1007/s11265-018-1348-9
- **153.** P. Ghamisi and J.A. Benediktsson, "Feature selection based on hybridization of genetic algorithm and particle swarm optimization", *IEEE Geosci. Remote Sens. Lett.* **12(2),** 309–315 (2015). https://doi.org/10.1109/LGRS.2014.2337320
- **154.** S. Li, H. Wu, D. Wan and J. Zhu, "An effective feature selection method for hyperspectral image classification based on genetic algorithm and support vector machine", *Knowl. Base. Syst.* **24(1)**, 40 (2011). https://doi.org/10.1016/j.knosys.2010.07.003
- **155.** H. Su, Y. Cai and Q. Du, "Firefly-algorithm-inspired framework with band selection and extreme learning machine for hyperspectral image classification", *IEEE J. Sel. Top. Appl. Earth Obs. Remote*

- Sens. **10(1)**, 309 (2017). https://doi.org/10.1109/
 JSTARS.2016.2591004
- **156.** L. Feng, A.-H. Tan, M.-H. Lim and S.W. Jiang, "Band selection for hyperspectral images using probabilistic memetic algorithm", *Soft Comput.* **20(12)**, 4685 (2016). https://doi.org/10.1007/s00500-014-1508-1
- **157.** C. Sui, Y. Tian, Y. Xu and Y. Xie, "Unsupervised band selection by integrating the overall accuracy and redundancy", *IEEE Geosci. Remote Sens. Lett.* **12(1)**, 185 (2015). https://doi.org/10.1109/LGRS.2014.2331674
- **158.** X. Cao, C. Wei, J. Han and L. Jiao, "Hyperspectral band selection using improved classification map", *IEEE Geosci. Remote Sens. Lett.* **14(11),** 2147 (2017). https://doi.org/10.1109/LGRS.2017.2755541
- **159.** S.A. Medjahed and M. Ouali, "Band selection based on optimization approach for hyperspectral image classification", *Egypt. J. Remote Sens. Space Sci.* **21(3)**, 413 (2018). https://doi.org/10.1016/j.ejrs.2018.01.003
- **160.** J. Feng, L. Jiao, T. Sun, H. Liu and X. Zhang, "Multiple kernel learning based on discriminative kernel clustering for hyperspectral band selection", *IEEE Trans. Geosci. Remote Sens.* **54(11)**, 6516 (2016). https://doi.org/10.1109/TGRS.2016.2585961